



P R I M E R E S I D E N T I A L

P R E S E N T S

Hazelwood, Loughton



elliott **E | J** james

PRIME RESIDENTIAL

# Hazelwood, Loughton



New to the market is this fabulous four-bedroom link detached family home complete with stunning swimming pool, large driveway and spacious garage. Located on a highly sought after cul-de-sac moments from Loughton High Road with its array of fashion and social amenities, Loughton Central Line Station and Epping Forest.

The accommodation is arranged over two floors with the ground floor comprising of entrance hall, cloakroom, bright living room, through lounge currently utilised as a dining room, conservatory with access into the private garden, fully fitted kitchen, separate storage/utility space and a ground floor bedroom with fitted wardrobes.

The first-floor features two spacious double bedrooms one of which benefits from an en suite, family bathroom and single bedroom/study.

Hazelwood is a fabulous location for any family that needs immediate access to transport links (Central Line, M25 - junction 26 & M11 - Junction 5/Southbound) and local amenities. Loughton High Road offers a great selection of local bars, pubs and restaurants as well as a plethora of supermarkets and local cafes. This property is also perfectly positioned for access to Epping Forest and many well-regarded private and public primary and secondary schools.

This property will be offered to the market chain free so an early viewing is highly recommended.



With over 25 years of experience within the property industry I have a wealth of Knowledge and expertise in delivering exemplary and unsurpassed discretionary customer service to esteemed clientele.



**Heidi Foster MNAEA**  
[contact@ejpr.co.uk](mailto:contact@ejpr.co.uk)  
0208 0165 333

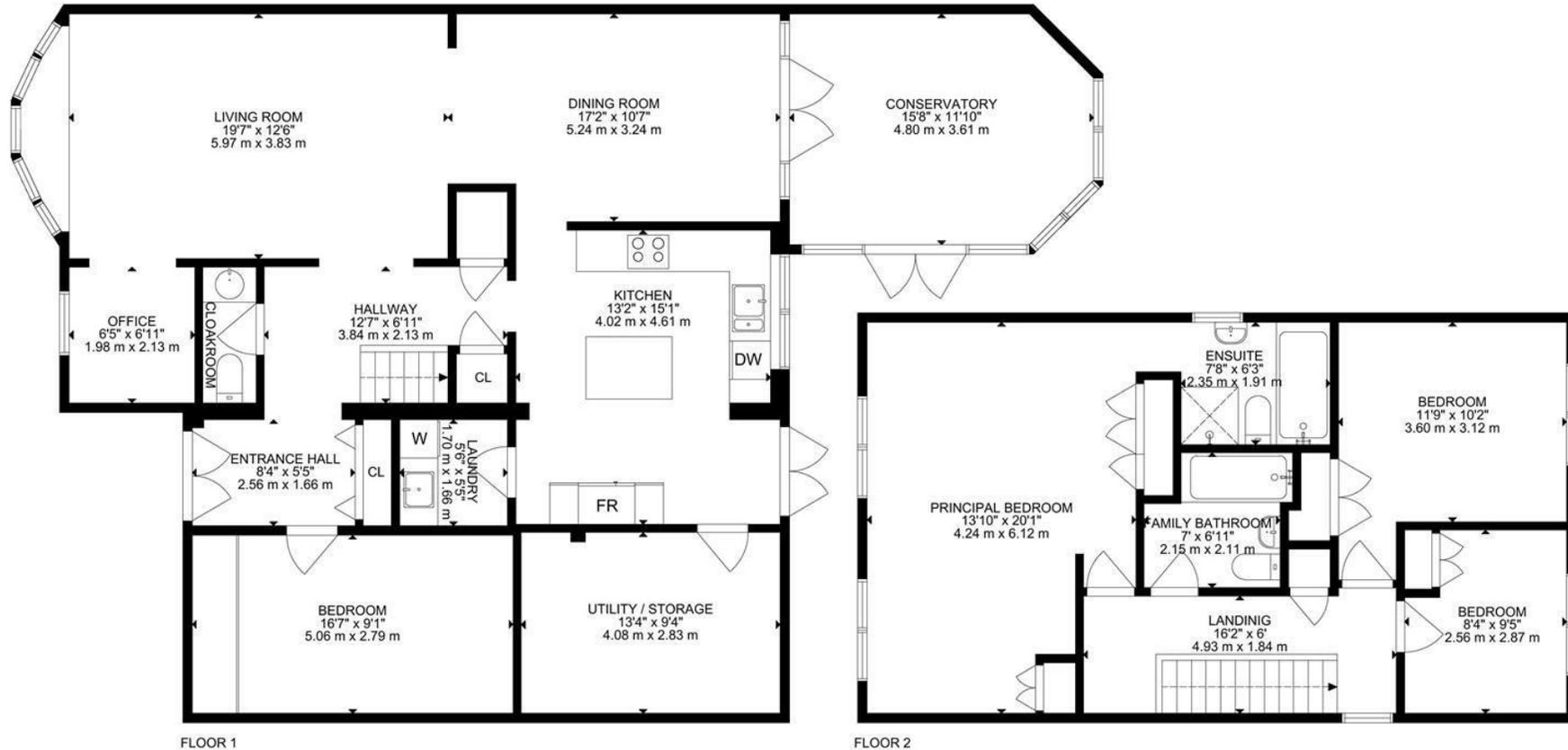


An unrestricted fully immersive walkthrough is available in our E|J Business Lounge by arrangement. Restricted walkthrough access is available on our website through your smartphone or desktop.



N  
E  
E  
D  
  
T  
O  
  
K  
N  
O  
W

Sqft 2280.00 sq ft	Type House - Detached	Style 1970s
Bedrooms 4	Receptions 2	Bathrooms 2
Tenure Freehold	Local Authority Epping Forest District Council	Tax Band G

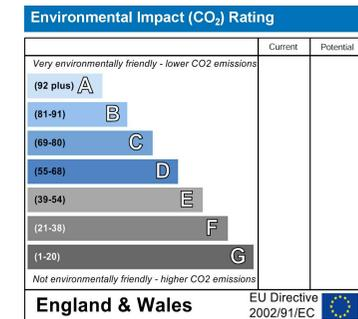
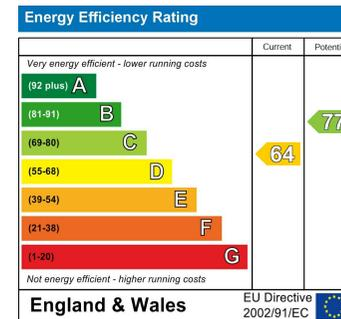
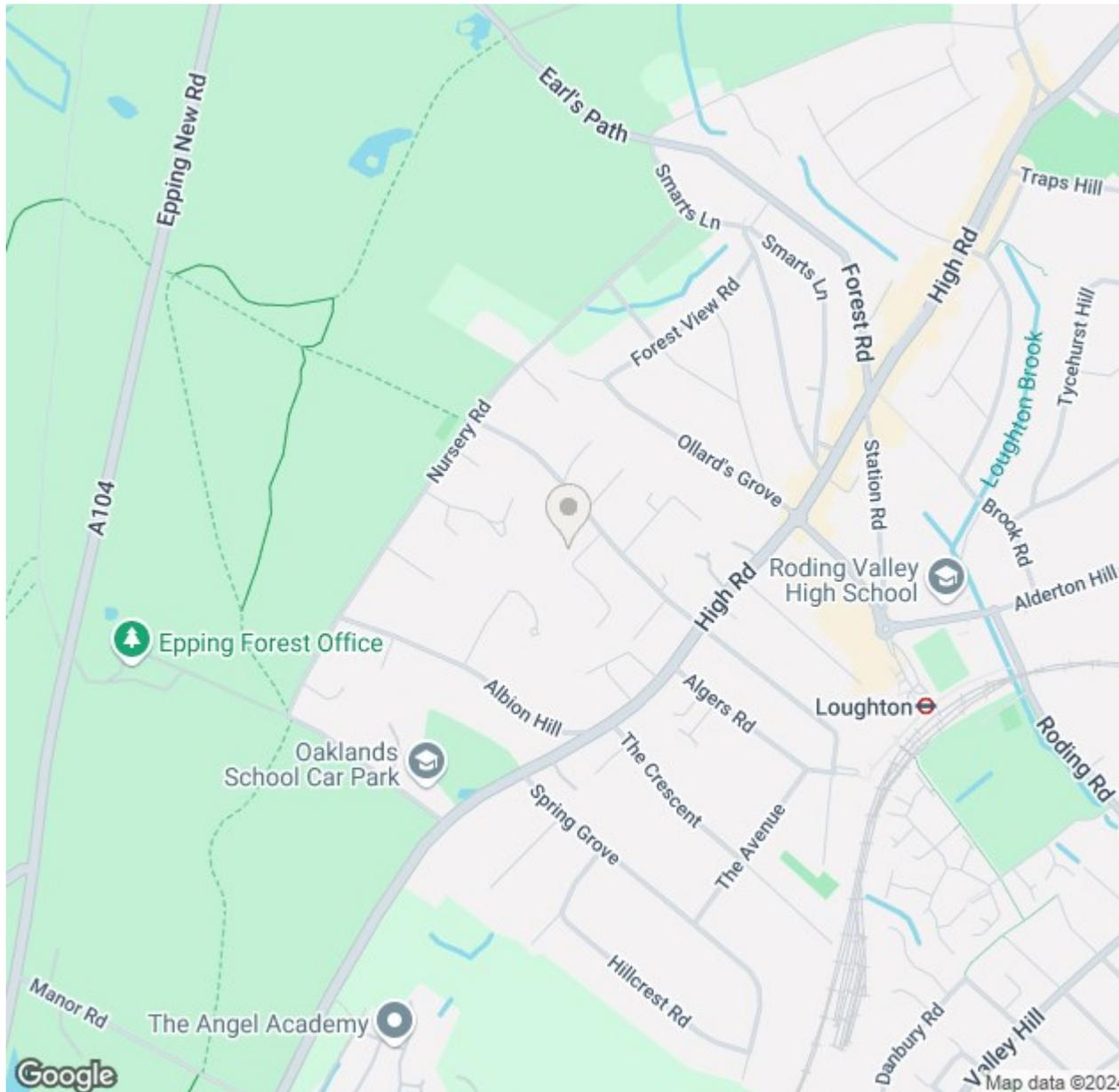
# PLANS



GROSS INTERNAL AREA  
 FLOOR 1: 1505 SQ FT, 140 m<sup>2</sup>, FLOOR 2: 775 SQ FT, 72 m<sup>2</sup>  
 TOTAL: 2280 SQ FT, 212 m<sup>2</sup>  
 SIZE AND DIMENSIONS ARE APPROXIMATE, ACTUAL MAY VARY



# MAP & EPC



elliott **E | J** james

165 | High Road | Loughton | IG10 4LF

Contact Us : 0208 0165 333 | [contact@ejpr.co.uk](mailto:contact@ejpr.co.uk)

Follow us on social media | Search 'ejpr165'



These particulars have been prepared with approximate measurements in good faith by Elliott James – Prime Residential with the assistance of the vendor. The intention is to provide a fair and accurate guide to the property. These details do not constitute or form any part of an offer or contract. All interested parties must verify for themselves the accuracy of the information provided. The structural condition of the property or the condition of the heating, plumbing or electrical installations or any appliances have not been checked or tested and suitable investigations by interested parties should be conducted prior to purchase.